## **Voting, Registration and Yield Rates**

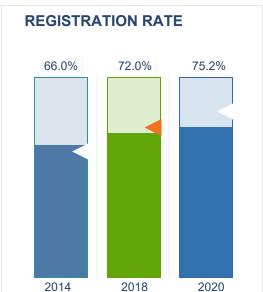
**YOUR INSTITUTION** 

26.0% 2018 Voting Rate

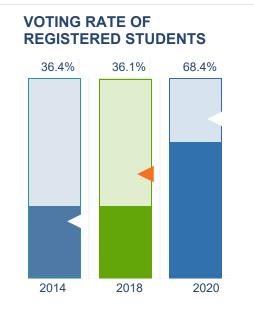
**+2.0**Change From 2014

**ALL INSTITUTIONS** 

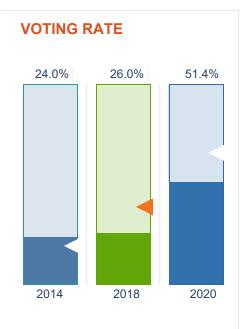
39.1% 2018 Voting Rate



The **Registration Rate** is the percent of your voting-eligible students who registered to vote.



The **Voting Rate of Registered Students** is the percent of registered students who voted on Election Day. We often refer to this as the "yield" rate.



The **Voting Rate** is the percentage of eligible students who voted on Election Day. The voting rate is also the product of the registration and yield rates.

©2022 Institute for Democracy & Higher Education