Q24.
Section I.A. GENERAL INFORMATION - Music Executive
For more information about completing this section, please click <u>here</u> .
Q32. HEADS Response PDF: Section I.A. GENERAL INFORMATION - Music Executive
This question was not displayed to the respondent.
This question was not displayed to the respondent.
Q31. Section I.A. GENERAL INFORMATION - Music Executive
This question was not displayed to the respondent.
Q30. Please select the location of your institution:
United States 🕶
Q26. Please Note: Information must be entered into all fields noted below. If a facsimile number is not available, please enter "555-555-555"
Should an error message appear, it pertains to the field directly above the message.
O1 1 Music Evecutive/Bonnescontative
Q1. 1. Music Executive/Representative
Name of Music Executive/Representative to NASM  Jeff Bright
Title of Music Executive/Representative to NASM  Department Head

Arkansas Tech University

Name of Institution (please do not abbreviate)

Name of Unit (please use full designation)	Music Department
Street Address and/or P.O. Box	407 West Q Street
City	Russellville
State	Arkansas
Zip code	72801
Telephone	479-968-0369
Facsimile	N/A
Email	jbright6@atu.edu

#### Q2. CONFIDENTIALITY

Individual institutional financial information provided in the HEADS Data Survey is held in confidence by HEADS. HEADS will release non-institution specific financial data in the aggregate and subsets of the aggregate through the HEADS Data feature. Information pertaining to a specific institution should be sought from the institution directly.

Q25.

#### Section I.A. GENERAL INFORMATION - Institutional

For more information about completing this section, please click <u>here</u>.

#### Q3. 2. Please Check all that apply:

	Private
<b></b>	Public
	Proprietary
	Not-for-Profit
	Free-Standing/Independent
	Land-Grant
	Research

<ul><li>Degree-Granting</li><li>Non-Degree-Granting</li></ul>	
Q4. 3. What is the TOTAL institutional enrollment (number of individuals, i.e., headcount) for not system-wide, enrollment. (Please check only one.)	r Fall 2022? Include only local campus,
O 1 - 500	
<u> </u>	
O 1,001 - 2,500	
O 2,501 - 5,000	
<ul><li>5,001 - 10,000</li></ul>	
O 10,001 - 15,000	
O 15,001 - 20,000	
O 20,001 - 25,000	
O 25,001 - 30,000	
O 30,001 - 35,000	
O 35,001 - 40,000	
○ 40,001 plus	
Q5. 4. What is the highest program level offered IN MUSIC at your institution? (Please check	only one.)
Associate Degree	
Baccalaureate Degree	
○ Master's Degree	
O Doctoral Degree	

Q6. 5. What is the highest program level offered IN ANY UNIT at your institution? (Please check only one.)

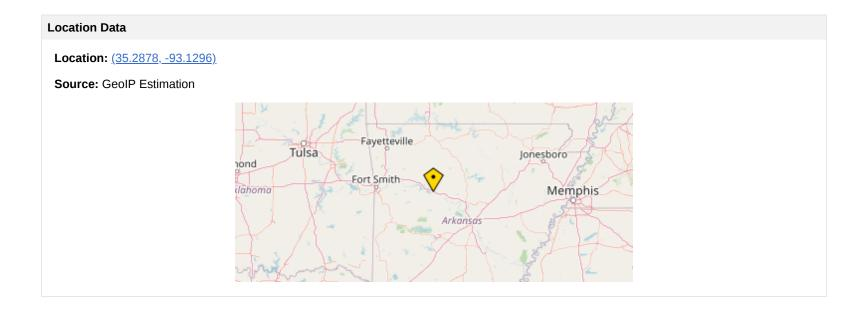
☐ Community/Junior College

○ Associate Degree
O Baccalaureate Degree
○ Master's Degree
O Post-Master's Degree (Not Doctoral)
O Doctoral Degree
Q7. 6. Is your institution an accredited institutional member of NASM? (Please check only one.)
Member
O Non-Member
Q8. <b>7.</b> Is your institution involved with either of the following during the 2022-2023 academic year? (Check all that apply. If your institution is not involved with either, please leave blank.)
☐ Building a new music facility
Renovating the music facility
Q9. 8. Does your institution offer any programs IN MUSIC in which more than forty percent (40%) of the curricular requirements are fulfilled through distance learning mechanisms?
○ Yes
No
Q33. Should you wish to receive via email a copy of this completed Section, please enter your email address at this time. <b>PLEASE NOTE</b> : Yo will also have an opportunity to download/print your responses to this Section once the Section has submitted.
jbright6@atu.edu

Thank you for your entries. You have reached the end of this Section.

#### IMPORTANT! At this time, you have two options. Please read each fully before taking action.

**Option #1:** Leave this Section now to begin work on other Sections. If leaving, data entered will be saved but not submitted. You may return to this Section at any time to amend your answers and/or complete this Section. Until you submit your answers via Option #2, this Section will remain open, unlocked, and accessible. **PLEASE NOTE: Your answers to the Section will not be submitted until you follow the steps under Option #2. Following Option #2 will close, lock, and make this Section inaccessible.** 



#### Q1.

#### Section II.A: ASSOCIATE DEGREES - Enrollment by Major Area

For more information about completing this section, please click <u>here</u>.

#### Q25. HEADS Response PDF: Section II.A: ASSOCIATE DEGREES - Enrollment by Major Area

This question was not displayed to the respondent.

#### Q24. Section II.A: ASSOCIATE DEGREES - Enrollment by Major Area

This question was not displayed to the respondent.

#### Q2.

#### 1. Associate of Fine Arts Degree Programs or Equivalent

(Enter only number of major students enrolled in Music programs with at least 65% Music content.)

	(a) Music Major Enrollment Summer 2022	(b) Music Major Enrollment Fall 2022	(c) Number of Degrees Awarded to Music Majors July 1, 2021 - June 30, 2022
Horn Performance	0	0	0
Trumpet Performance	0	0	0
Trombone Performance	0	0	0
Euphonium Performance	0	0	0
Tuba Performance	0	0	0
Guitar Performance	0	0	0
Harp Performance	0	0	0
Harpsichord Performance	0	0	0

Jazz Studies	0	0	0
Music History/Literature	0	0	0
Organ Performance	0	0	0
Percussion Performance	0	0	0
Piano Performance	0	0	0
Violin Performance	0	0	0
Viola Performance	0	0	0
Cello Performance	0	0	0
Double Bass Performance	0	0	0
Soprano	0	0	0
Alto	0	0	0
Tenor	0	0	0
Bass	0	0	0
Flute Performance	0	0	0
Oboe Performance	0	0	0
Clarinet Performance	0	0	0
Bassoon Performance	0	0	0
Saxophone Performance	0	0	0
Other (please specify):	0	0	0
Other (please specify):	0	0	0
#Conjoint, Total#	0	0	0

## *Q3.* **2. Associate Degree Programs in Music Education, Music/Business and Music Combined with an Outside Field** (Enter only number of major students enrolled in Music programs with at least 50% Music content.)

	(a) Music Major Enrollment Summer 2022	(b) Music Major Enrollment Fall 2022	(c) Number of Degrees Awarded to Music Majors July 1, 2021 - June 30, 2022
Choral	0	0	0
Instrumental	0	0	0
General	0	0	0
Combined Tracks	0	0	0
No track specified	0	0	0
Music Industry/Music Business	0	0	0
Music Technology	0	0	0
Other (please specify):	0	0	0
Other (please specify):	0	0	0
Other (please specify):	0	0	0
#Conjoint, Total#	0	0	0

Q4.
 3. Associate Liberal Arts Degree Programs in Music
 (Enter only number of major students enrolled in Music programs with at least 30-45% Music content.)

	(a) Music Major Enrollment Summer 2022	(b) Music Major Enrollment Fall 2022	(c) Number of Degrees Awarded to Music Majors July 1, 2021 - June 30, 2022
Liberal Arts Degree	0	0	0
Other (please specify):	0	0	0
Other (please specify):	0	0	0
Other (please specify):	0	0	0
#Conjoint, Total#	0	0	0

#### Q22. 4. Grand Total of Associate Degrees

The grand total below has been automatically summed.

Note: This table is for checking purposes only. Figures above 1000 may not display correctly but data is accurate based on the entries above.

	(a) Music Major Enrollment Summer 2022	(b) Music Major Enrollment Fall 2022	(c) Number of Degrees Awarded to Music Majors July 1, 2021 - June 30, 2022
II.A.1. Associate of Fine Arts Degree Programs or Equivalent	0	0	0
II.A.2. Associate Degree Programs in Music Education, Music/Business and Music Combined with an Outside Field	0	0	0
II.A.3. Associate Liberal Arts Degree Programs in Music	0	0	0
#Conjoint, Total#	0	0	0

Q26. Should you wish to receive via email a copy of this completed Section, please enter your email address at this time. **PLEASE NOTE**: You will also have an opportunity to download/print your responses to this Section once the Section has submitted.

jbright6@atu.edu		
------------------	--	--

Q1.

Thank you for your entries. You have reached the end of this Section.

IMPORTANT! At this time, you have two options. Please read each fully before taking action.

**Option #1:** Leave this Section now to begin work on other Sections. If leaving, data entered will be saved but not submitted. You may return to this Section at any time to amend your answers and/or complete this Section. Until you submit your answers via Option #2, this Section will remain open, unlocked, and accessible. **PLEASE NOTE: Your answers to the Section will not be submitted until you follow the steps under Option #2. Following Option #2 will close, lock, and make this Section inaccessible.** 

Location: (35.2878, -93.1296)

Source: GeoIP Estimation



#### Q1. Section II.B: BACCALAUREATE DEGREES - Enrollment by Major Area

For more information about completing this section, please click here.

#### Q31. HEADS PDF Response: Section II.B: BACCALAUREATE DEGREES - Enrollment by Major Area

This question was not displayed to the respondent.

#### Q30. Section II.B: BACCALAUREATE DEGREES - Enrollment by Major Area

This question was not displayed to the respondent.

#### Q2. 1. Bachelor of Music Degree Programs or Other Professional Degree Program

(Enter only number of major students enrolled in Music programs with at least 65% Music content.)

	(a) Music Major Enrollment Summer 2022	(b) Music Major Enrollment Fall 2022	(c) Number of Degrees Awarded to Music Majors July 1, 2021 - June 30, 2022
Accompanying	0	0	0
Horn Performance	0	0	0
Trumpet Performance	0	0	0
Trombone Performance	0	0	0
Euphonium Performance	0	0	0
Tuba Performance	0	0	0
Composition	0	0	0
Guitar Performance	0	0	0
Harp Performance	0	0	0

Harpsichord Performance	0	0	0
Jazz Studies	0	0	0
Literature	0	0	0
Music History	0	0	0
Organ Performance	0	0	0
Percussion Performance	0	0	0
Piano Performance	0	0	0
Pedagogy	0	0	0
Sacred Music/Worship Studies	0	0	0
Violin Performance	0	0	0
Viola Performance	0	0	0
Cello Performance	0	0	0
Double Bass Performance	0	0	0
Theory	0	0	0
Theory/Composition	0	0	0
Soprano	0	0	0
Alto	0	0	0
Tenor	0	0	0
Bass	0	0	0
Flute Performance	0	0	0
Oboe Performance	0	0	0
Clarinet Performance	0	0	0
Bassoon Performance	0	0	0
Saxophone Performance	0	0	0
Other (please specify):	0	0	0

Other (please specify):	0	0	0
Other (please specify):	0	0	0
#Conjoint, Total#	0	0	0

## Q3. 2. Baccalaureate Degree Programs in Music Education, Music Therapy, Musical Arts, and Music Combined with an Outside Field (Enter only number of major students enrolled in Music programs with at least 50% Music content.)

	(a) Music Major Enrollment Summer 2022	(b) Music Major Enrollment Fall 2022	(c) Number of Degrees Awarded to Music Majors July 1, 2021 - June 30, 2022
Choral	5	45	4
Instrumental	4	86	12
General	0	0	0
Combined tracks	0	4	1
No tracks specified	0	0	0
Music Therapy	0	0	0
Music/Arts Administration	0	0	0
Music/Engineering	0	0	0
Music Industry/ Music Business	0	0	0
Music Technology	0	0	0
Musical Arts	0	0	0
Musical Theatre	0	0	0
Other (please specify):	0	0	0
Other (please specify):	0	0	0
#Conjoint, Total#	9	135	17

#### 3. Baccalaureate Liberal Arts Degree Programs in Music (B.A., B.S.)

(Enter only number of major students enrolled in Music programs with at least 30-45% Music content.)

	(a) Music Major Enrollment Summer 2022	(b) Music Major Enrollment Fall 2022	(c) Number of Degrees Awarded to Music Majors July 1, 2021 - June 30, 2022
Liberal Arts Degree	2	28	7
Other (please specify):	0	0	0
Other (please specify):	0	0	0
Other (please specify):	0	0	0
#Conjoint, Total#	2	28	7

#### Q28. 4. Grand Total of Baccalaureate Degrees

The grand total below has been automatically summed.

Note: This table is for checking purposes only. Figures above 1000 may not display correctly but data is accurate based on the entries above.

	(a) Music Major Enrollment Summer 2022	(b) Music Major Enrollment Fall 2022	(c) Number of Degrees Awarded to Music Majors July 1, 2021 - June 30, 2022
II.B.1. Bachelor of Music Degree Programs or Other Professional Degree Program	0	0	0
II.B.2. Baccalaureate Degree Programs in Music Education, Music Therapy, Musical Arts, and Music Combined with an Outside Field	9	135	17
II.B.3. Baccalaureate Liberal Arts Degree Programs in Music (B.A., B.S.)	2	28	7
#Conjoint, Total#	11	163	24

Q32. Should you wish to receive via email a copy of this completed Section, please enter your email address at this time. **PLEASE NOTE**: You will also have an opportunity to download/print your responses to this Section once the Section has submitted.

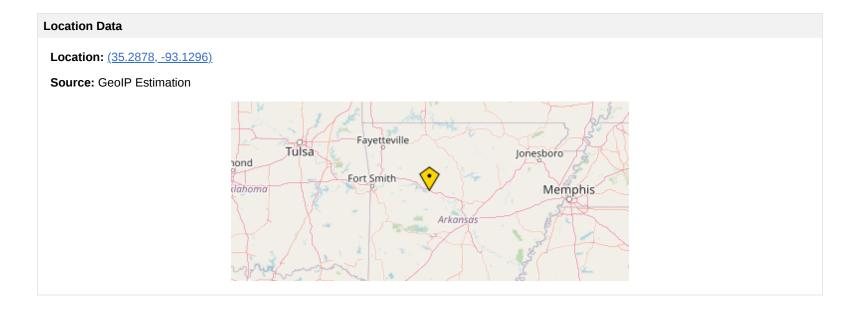
jbright6@atu.edu

Q1.

Thank you for your entries. You have reached the end of this Section.

#### IMPORTANT! At this time, you have two options. Please read each fully before taking action.

**Option #1:** Leave this Section now to begin work on other Sections. If leaving, data entered will be saved but not submitted. You may return to this Section at any time to amend your answers and/or complete this Section. Until you submit your answers via Option #2, this Section will remain open, unlocked, and accessible. **PLEASE NOTE: Your answers to the Section will not be submitted until you follow the steps under Option #2. Following Option #2 will close, lock, and make this Section inaccessible.** 



#### Q1.

### Section II.C: MASTER'S DEGREES - Enrollment by Major Area

For more information about completing this section, please click <u>here</u>.

#### Q31. HEADS Response PDF: Section II.C: MASTER'S DEGREES - Enrollment by Major Area

This question was not displayed to the respondent.

#### Q30. Section II.C: MASTER'S DEGREES - Enrollment by Major Area

This question was not displayed to the respondent.

#### Q2.

#### 1. Specific Master's Degree Programs (M.M.)

(Enter only number of major students enrolled in Music degree programs)

	(a) Music Major Enrollment Summer 2022	(b) Music Major Enrollment Fall 2022	(c) Number of Degrees Awarded to Music Majors July 1, 2021 - June 30, 2022
Accompanying	0	0	0
Arts Administration	0	0	0
Horn Performance	0	0	0
Trumpet Performance	0	0	0
Trombone Performance	0	0	0
Euphonium Performance	0	0	0
Tuba Performance	0	0	0
Composition	0	0	0

Conducting	0	0	0
Ethnomusicology	0	0	0
Guitar Performance	0	0	0
Harp Performance	0	0	0
Harpsichord Performance	0	0	0
Jazz Studies	0	0	0
Choral	0	0	0
Instrumental	0	0	0
General	0	0	0
Combined tracks	0	0	0
No tracks specified	0	0	0
Music History/Musicology	0	0	0
Music Therapy	0	0	0
Opera	0	0	0
Organ Performance	0	0	0
Pedagogy	0	0	0
Percussion Performance	0	0	0
Piano Performance	0	0	0
Sacred Music/Worship Studies	0	0	0
Violin Performance	0	0	0
Viola Performance	0	0	0
Cello Performance	0	0	0
Double Bass Performance	0	0	0
Theory	0	0	0
Soprano	0	0	0
Alto	0	0	0

Tenor	0	0	0
Bass	0	0	0
Flute Performance	0	0	0
Oboe Performance	0	0	0
Clarinet Performance	0	0	0
Bassoon Performance	0	0	0
Saxophone Performance	0	0	0
Other (please specify):	0	0	0
Other (please specify):	0	0	0
#Conjoint, Total#	0	0	0

# Q3. 2. General Master's Degree Programs (M.A., or M.S.) (Enter only number of major students enrolled in Music degree programs)

	(a) Music Major Enrollment Summer 2022	(b) Music Major Enrollment Fall 2022	(c) Number of Degrees Awarded to Music Majors July 1, 2021 - June 30, 2022
General Master's in Music	0	0	0
Other (please specify):	0	0	0
Other (please specify):	0	0	0
Other (please specify):	0	0	0
#Conjoint, Total#	0	0	0

### Q28. 3. Grand Total of Master's Degrees The grand total below has been automatically summed.

	(a) Music Major Enrollment Summer 2022	(b) Music Major Enrollment Fall 2022	(c) Number of Degrees Awarded to Music Majors July 1, 2021 - June 30, 2022
C.1 Specific Master's Degree Programs 1.M.)	0	0	0
C.2. General Master's Degree Programs 1.A., or M.S.)	0	0	0
Conjoint, Total#	0	0	0
-	a email a copy of this completed Secti vnload/print your responses to this Se		
Q1.	Thank you for your entries. You hav	e reached the end of this Section.	
IMPORTANT	! At this time, you have two options	s. Please read each fully before ta	ıking action.
his Section at any time to amend y emain open, unlocked, and access	to begin work on other Sections. If leavour answers and/or complete this Security in the state of the security in the security	ction. Until you submit your answers to the Section will not be submitt	via Option #2, this Section will
•	ow, which will close, lock, and make th nue" below – a pop-up window will app ssible.		•
Location Data			

Location: (35.2878, -93.1296)

Source: GeoIP Estimation



#### Q1.

#### Section II.D: DOCTORAL DEGREES - ENROLLMENT BY MAJOR AREA

For more information about completing this section, please click <u>here</u>.

#### Q31. HEADS Response PDF: Section II.D: DOCTORAL DEGREES - ENROLLMENT BY MAJOR AREA

This question was not displayed to the respondent.

#### Q30. Section II.D: DOCTORAL DEGREES - ENROLLMENT BY MAJOR AREA

This question was not displayed to the respondent.

#### Q2.

#### 1. Doctoral Degree Programs in Music

(Enter only number of major students enrolled in Music degree programs.)

	(a) Music Major Enrollment Summer 2022	(b) Music Major Enrollment Fall 2022	(c) Number of Degrees Awarded to Music Majors July 1, 2021 - June 30, 2022
Accompanying	0	0	0
Horn Performance	0	0	0
Trumpet Performance	0	0	0
Trombone Performance	0	0	0
Euphonium Performance	0	0	0
Tuba Performance	0	0	0
Composition	0	0	0
Conducting	0	0	0

Ethnomusicology	0	0	0
Guitar Performance	0	0	0
Harp Performance	0	0	0
Harpsichord Performance	0	0	0
Jazz Studies	0	0	0
Choral	0	0	0
Instrumental	0	0	0
General	0	0	0
Combined tracks	0	0	0
No tracks specified	0	0	0
Musicology	0	0	0
Opera	0	0	0
Organ Performance	0	0	0
Pedagogy	0	0	0
Percussion Performance	0	0	0
Piano Performance	0	0	0
Sacred Music/Worship Studies	0	0	0
Violin Performance	0	0	0
Viola Performance	0	0	0
Cello Performance	0	0	0
Double Bass Performance	0	0	0
Theory	0	0	0
Soprano	0	0	0
Alto	0	0	0
Tenor	0	0	0
Bass	0	0	0

Flute Performance	0	0	0
Oboe Performance	0	0	0
Clarinet Performance	0	0	0
Bassoon Performance	0	0	0
Saxophone Performance	0	0	0
Other (please specify):	0	0	0
Other (please specify):	0	0	0
#Conjoint, Total#	0	0	0

#### Q28. 2. Grand Total of Doctoral Degrees

The grand total below has been automatically summed.

	(a) Music Major Enrollment Summer 2022	(b) Music Major Enrollment Fall 2022	(c) Number of Degrees Awarded to Music Majors July 1, 2021 - June 30, 2022
Grand Total of II.D.1.	0	0	0

*Q32.* Should you wish to receive via email a copy of this completed Section, please enter your email address at this time. **PLEASE NOTE**: You will also have an opportunity to download/print your responses to this Section once the Section has submitted.

jbright6@atu.edu	

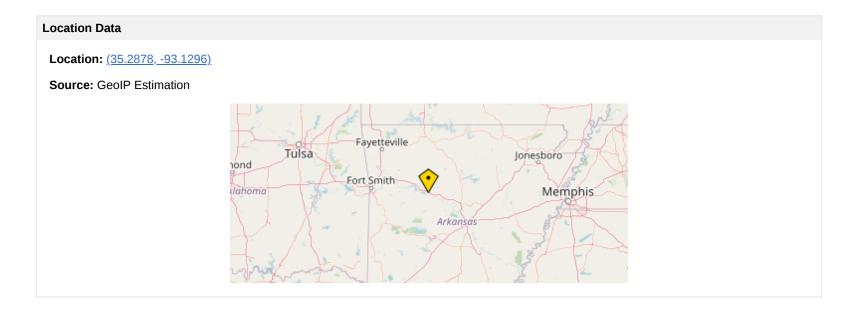
Q1.

Thank you for your entries. You have reached the end of this Section.

IMPORTANT! At this time, you have two options. Please read each fully before taking action.

**Option #1:** Leave this Section now to begin work on other Sections. If leaving, data entered will be saved but not submitted. You may return to this Section at any time to amend your answers and/or complete this Section. Until you submit your answers via Option #2, this Section will remain open, unlocked, and accessible. **PLEASE NOTE: Your answers to the Section will not be submitted until you follow the steps** 

under Option #2. Following Option #2 will close, lock, and make this Section inaccessible.



#### Q1. Section II.E: NON-DEGREE-GRANTING PROGRAMS - Enrollment by Program

For more information about completing this section, please click here.

#### Q25. HEADS Response PDF: Section II.E: NON-DEGREE-GRANTING PROGRAMS - Enrollment by Program

This question was not displayed to the respondent.

#### Q24. Section II.E: NON-DEGREE-GRANTING PROGRAMS - Enrollment by Program

This question was not displayed to the respondent.

#### Q2. 1. Undergraduate Level Non-Degree-Granting Programs (Certificate, Diploma, etc.)

Enter only the programs that require at least 30 semester hours/45 quarter hours (or the equivalent).

	(a) Enrollment Summer 2022	(b) Enrollment Fall 2022	(c) Number of Students Completing Program July 1, 2021 - June 30, 2022
Program Title:	0	0	0
Program Title:	0	0	0
Program Title:	0	0	0
Program Title:	0	0	0
Program Title:	0	0	0
#Conjoint, Total#	0	0	0

### *Q3.* **2. Graduate Level Non-Degree-Granting Programs (Certificate, Diploma, etc.)** Enter only the programs that require at least 15 semester hours/22 quarter hours (or the equivalent).

	(a) Enrollment Summer 2022	(b) Enrollment Fall 2022	(c) Number of Students Completing Program July 1, 2021 - June 30, 2022
Program Title:	0	0	0
Program Title:	0	0	0
Program Title:	0	0	0
Program Title:	0	0	0
Program Title:	0	0	0
#Conjoint, Total#	0	0	0

#### Q22. 3. Grand Total of Non-Degree-Granting Programs

The grand total below has been automatically summed.

Note: This table is for checking purposes only. Figures above 1000 may not display correctly but data is accurate based on the entries above.

	(a) Enrollment Summer 2022	(b) Enrollment Fall 2022	(c) Number of Students Completing Program July 1, 2021 - June 30, 2022
II.E.1. Undergraduate Level Non-Degree- Granting Programs (Certificate, Diploma, etc.)	0	0	0
II.E.2. Graduate Level Non-Degree-Granting Programs (Certificate, Diploma, etc.)	0	0	0
#Conjoint, Total#	0	0	0

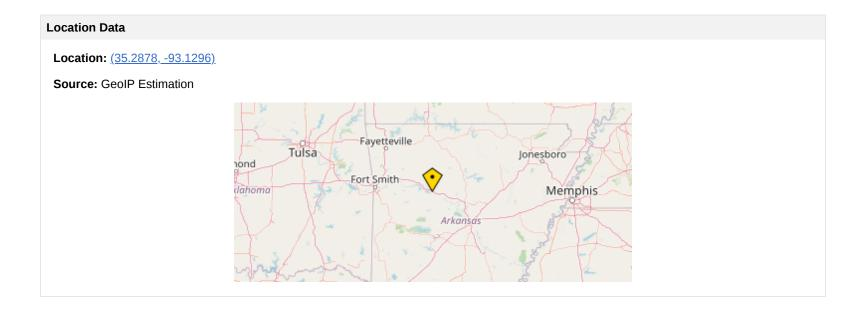
Q26. Should you wish to receive via email a copy of this completed Section, please enter your email address at this time. PLEASE NOTE: You will also have an opportunity to download/print your responses to this Section once the Section has submitted.

ibright6@atu.edu		
jbright6@atu.edu		

Thank you for your entries. You have reached the end of this Section.

#### IMPORTANT! At this time, you have two options. Please read each fully before taking action.

**Option #1:** Leave this Section now to begin work on other Sections. If leaving, data entered will be saved but not submitted. You may return to this Section at any time to amend your answers and/or complete this Section. Until you submit your answers via Option #2, this Section will remain open, unlocked, and accessible. **PLEASE NOTE: Your answers to the Section will not be submitted until you follow the steps under Option #2. Following Option #2 will close, lock, and make this Section inaccessible.** 



#### Q1. Section II.F: ETHNIC BREAKDOWN OF STUDENTS

For more information about completing this section, please click <u>here</u>.

#### Q31. HEADS Response PDF: Section II.F: ETHNIC BREAKDOWN OF STUDENTS

This question was not displayed to the respondent.

#### Q30. Section II.F: ETHNIC BREAKDOWN OF STUDENTS

This question was not displayed to the respondent.

Q28. The totals for each type of degree/program should equal the totals entered from previous sections.

Q2.

#Conjoint, Total#

	Black/African American Male	Black/African American Female	American Indian/Alaska Native Male	American Indian/Alaska Native Female	Asian Male	Asian Female	or Latino (of any race)	Hispanic or Latino (of any race) Female	Native Hawaiian/Pacific Islander	Native Hawaiian/Pacific Islander Female	White Male	White Female	Unknown	Other/Ethnicity Unknown Female	Two or More Races Male	Two or More Races Female
Professional	0	0	0	0	0	0	0	0	0	0	0	0	0	0	0	0
Liberal Arts	0	0	0	0	0	0	0	0	0	0	0	0	0	0	0	0
Professional	4	1	2	2	1	1	6	6	0	0	60	51	0	1	0	0
Liberal Arts	4	1	0	0	0	0	1	0	0	0	13	9	0	0	0	0
Specific	0	0	0	0	0	0	0	0	0	0	0	0	0	0	0	0
General	0	0	0	0	0	0	0	0	0	0	0	0	0	0	0	0
Specific	0	0	0	0	0	0	0	0	0	0	0	0	0	0	0	0
General	0	0	0	0	0	0	0	0	0	0	0	0	0	0	0	0
Undergraduate	0	0	0	0	0	0	0	0	0	0	0	0	0	0	0	0
Graduate	0	0	0	0	0	0	0	0	0	0	0	0	0	0	0	0

Q32. Should you wish to receive via email a copy of this completed Section, please enter your email address at this time. **PLEASE NOTE**: You will also have an opportunity to download/print your responses to this Section once the Section has submitted.

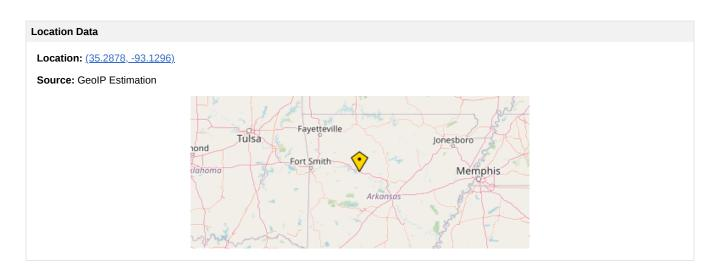
jbright6@atu.edu

Q1.

Thank you for your entries. You have reached the end of this Section.

#### IMPORTANT! At this time, you have two options. Please read each fully before taking action.

**Option #1:** Leave this Section now to begin work on other Sections. If leaving, data entered will be saved but not submitted. You may return to this Section at any time to amend your answers and/or complete this Section. Until you submit your answers via Option #2, this Section will remain open, unlocked, and accessible. **PLEASE NOTE: Your answers to the Section will not be submitted until you follow the steps under Option #2. Following Option #2 will close, lock, and make this Section inaccessible.** 



#### Q1. Section II.G: BACCALAUREATE MUSIC MAJOR ENROLLMENT BY INSTRUMENT

For more information about completing this section, please click <u>here</u>.

#### Q32. HEADS Response PDF: Section II.G: BACCALAUREATE MUSIC MAJOR ENROLLMENT BY INSTRUMENT

This question was not displayed to the respondent.

#### O33. Section II.G: BACCALAUREATE MUSIC MAJOR ENROLLMENT BY INSTRUMENT

This question was not displayed to the respondent.

Q30. Section II.G. seeks additional, more specific information pertaining to baccalaureate music majors. Please note that Section II.G. is an extension of Sections II.B. and II.E.1. and, therefore, may necessarily duplicate information reported in those sections.

#### Q2. 1. Bachelor of Music Degree Programs or Other Professional Degree Programs which require at least 65% Music content

	(a) Music Major Enrollment Summer 2022	(b) Music Major Enrollment Fall 2022
Horn	0	0
Trumpet	0	0
Trombone	0	0
Euphonium	0	0
Tuba	0	0
Guitar	0	0
Harp	0	0

Harpsichord	0	0
Organ	0	0
Percussion	0	0
Piano	0	0
Violin	0	0
Viola	0	0
Cello	0	0
Double Bass	0	0
Soprano	0	0
Alto	0	0
Tenor	0	0
Bass	0	0
Flute	0	0
Oboe	0	0
Clarinet	0	0
Bassoon	0	0
Saxophone	0	0
Other (please specify):	0	0
Other (please specify):	0	0
#Conjoint, Total#	0	0

## Q3. 2. <u>Baccalaureate Degree Programs in Music Education, Music Therapy, Musical Arts, and Music Combined with an Outside Field which require at least 50% Music content</u>

Horn	0	14
Trumpet	1	19
Trombone	1	7
Euphonium	0	5
Tuba	0	8
Guitar	0	0
Harp	0	0
Harpsichord	0	0
Organ	0	0
Percussion	0	6
Piano	0	3
Violin	0	0
Viola	0	0
Cello	0	0
Double Bass	0	0
Soprano	1	18
Alto	1	13
Tenor	1	5
Bass	2	10
Flute	0	5
Oboe	0	1
Clarinet	1	14
Bassoon	0	2
Saxophone	1	5
Other (please specify):	0	0

Other (please specify):	0	0
#Conjoint, Total#	9	135

### Q4. 3. Baccalaureate Liberal Arts Degree Programs in Music (B.A., B.S.) which require 30-45% Music content

	(a) Music Major Enrollment Summer 2022	(b) Music Major Enrollment Fall 2022
Horn	0	1
Trumpet	0	4
Trombone	0	2
Euphonium	0	1
Tuba	0	0
Guitar	0	0
Harp	0	0
Harpsichord	0	0
Organ	0	0
Percussion	0	3
Piano	0	0
Violin	0	0
Viola	0	0
Cello	0	0
Double Bass	0	0
Soprano	0	1
Alto	0	2
Tenor	0	3
Bass	0	4

Flute	0	0
Oboe	0	0
Clarinet	0	4
Bassoon	0	1
Saxophone	2	2
Other (please specify):	0	0
Other (please specify):	0	0
#Conjoint, Total#	2	28

### *Q5.* **4.** <u>Undergraduate Level Non-Degree-Granting Programs</u>

	(a) Music Major Enrollment Summer 2022	(b) Music Major Enrollment Fall 2022
Horn	0	0
Trumpet	0	0
Trombone	0	0
Euphonium	0	0
Tuba	0	0
Guitar	0	0
Harp	0	0
Harpsichord	0	0
Organ	0	0
Percussion	0	0
Piano	0	0
Violin	0	0
Viola	0	0

Cello	0	0
Double Bass	0	0
Soprano	0	0
Alto	0	0
Tenor	0	0
Bass	0	0
Flute	0	0
Oboe	0	0
Clarinet	0	0
Bassoon	0	0
Saxophone	0	0
Other (please specify):	0	0
Other (please specify):	0	0
#Conjoint, Total#	0	0

### Q29. **5.** Grand Total Baccalaureate Music Major Enrollment by Instrument The grand total below has been automatically summed.

Note: This table is for checking purposes only. Figures above 1000 may not display correctly but data is accurate based on the entries above.

	(a) Music Major Enrollment Summer 2022	(b) Music Major Enrollment Fall 2022
Horn	0	15
Trumpet	1	23
Trombone	1	9
Euphonium	0	6
Tuba	0	8

Guitar	0	0
Harp	0	0
Harpsichord	0	0
Organ	0	0
Percussion	0	9
Piano	0	3
Violin	0	0
Viola	0	0
Cello	0	0
Double Bass	0	0
Soprano	1	19
Alto	1	15
Tenor	1	8
Bass	2	14
Flute	0	5
Oboe	0	1
Clarinet	1	18
Bassoon	0	3
Saxophone	3	7
Other:	0	0
Other:	0	0
#Conjoint, Total#	11	163

Q34. Should you wish to receive via email a copy of this completed Section, please enter your email address at this time. **PLEASE NOTE**: You will also have an opportunity to download/print your responses to this Section once the Section has submitted.

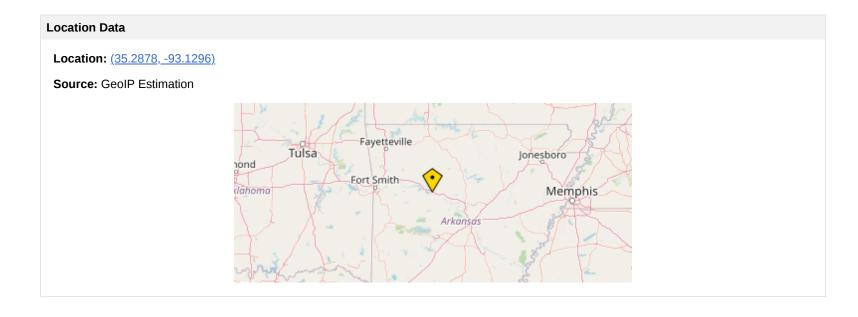
jbright6@atu.edu

Q1.

Thank you for your entries. You have reached the end of this Section.

## IMPORTANT! At this time, you have two options. Please read each fully before taking action.

**Option #1:** Leave this Section now to begin work on other Sections. If leaving, data entered will be saved but not submitted. You may return to this Section at any time to amend your answers and/or complete this Section. Until you submit your answers via Option #2, this Section will remain open, unlocked, and accessible. **PLEASE NOTE: Your answers to the Section will not be submitted until you follow the steps under Option #2. Following Option #2 will close, lock, and make this Section inaccessible.** 



Q1.  Section III: TOTAL INSTRUCTIONAL SERVICE (IN QUARTER OR SEMESTER CREDIT HOURS)  For more information about completing this section, please click here.
Q11. HEADS Response PDF: Section III: TOTAL INSTRUCTIONAL SERVICE (IN QUARTER OR SEMESTER CREDIT HOURS)  This question was not displayed to the respondent.
Q9. Section III: TOTAL INSTRUCTIONAL SERVICE (IN QUARTER OR SEMESTER CREDIT HOURS)  This question was not displayed to the respondent.
<ul> <li>Q6. A. Please indicate whether your institution utilizes quarter credit hours or semester credit hours.</li> <li>Quarter Credit Hours</li> <li>Semester Credit Hours</li> </ul>
Q2. B. What is the projected total number of quarter credit hours generated in music courses offered during the 2022-2023 academic year (excluding summer) by non-music major students and music major students?  This question was not displayed to the respondent.
Q7. C. What is the projected total number of semester credit hours generated in music courses offered during the 2022-2023 academic year (excluding summer) by non-music major students and music major students?

Non-Music Major Students

Semester Credit Hours

1139

Music Major Students	2667							
#Conjoint, Total#	3806							
Q5. D. What is the projected number of students (nonduplicated 2023 academic year (excluding summer)?	d headcount) involved in any curricular aspect of the music unit during the 2022-							
Students 518								
Q12. Should you wish to receive via email a copy of this completed Section, please enter your email address at this time. <b>PLEASE NOTE</b> : You will also have an opportunity to download/print your responses to this Section once the Section has submitted.								
jbright6@atu.edu								
Q1. Thank you for your entries	s. You have reached the end of this Section.							
IMPORTANT! At this time, you have two options. Please read each fully before taking action.								

**Option #1:** Leave this Section now to begin work on other Sections. If leaving, data entered will be saved but not submitted. You may return to this Section at any time to amend your answers and/or complete this Section. Until you submit your answers via Option #2, this Section will remain open, unlocked, and accessible. **PLEASE NOTE: Your answers to the Section will not be submitted until you follow the steps under Option #2. Following Option #2 will close, lock, and make this Section inaccessible.** 

**Option #2:** Submit your answers now, which will close, lock, and make this Section inaccessible. To do so 1) please review all your data thoroughly first, and 2) click "Continue" below – a pop-up window will appear, asking if you are sure you wish to submit your answers and close, lock, and make this Section inaccessible.

Location Data

Location: (35.2878, -93.1296)

Source: GeoIP Estimation



Q1. Section IV: MUSIC FACULTY AND INSTRUCTIONAL STAFF					
A. MUSIC FACULTY TEACHING A FULL-TIME LOAD: 2022-2023 DATA ONLY For more information about completing this section, please click <a href="here">here</a> .					
Q17. HEADS Response PDF: Section IV: MUSIC FACULTY AND INSTRUCTIONAL STAFF - A. MUSIC FACULTY TEACHING A FULL-TIME LOAD: 2022-2023 DATA ONLY					
This question was not displayed to the respondent.					
Q16. Section IV: MUSIC FACULTY AND INSTRUCTIONAL STAFF - A. MUSIC FACULTY TEACHING A FULL-TIME LOAD: 2022-2023 DATA ONLY					
This question was not displayed to the respondent.					
Q14. Please Note: If the box labeled, "We are unable to provide faculty data by gender and are providing combined faculty data." is checked, several subsequent subsections will be disengaged and therefore, the numbering of items in this section will not be sequential.					
Q2. 1. Check here if appropriate:					
We are unable to provide faculty data by gender and are providing combined faculty data. This is recorded in the "Total Faculty" chart only.					
Q3. 2. Check here if appropriate:					
☐ A tenure system does not exist.					
OZ CONFIDENTIALITY					

#### Q7. CONFIDENTIALITY

Please note that salary information is released by HEADS only in the form of composite data. Salary figures provided by individual institutions are held strictly confidential. Institutions are asked to furnish complete information to ensure that all participating institutions receive true averages in the published results of this Survey.

## Q4. 3. Total Faculty (2022-2023 Data Only)

This question was not displayed to the respondent.

## Q13. 4. Male (2022-2023 Data Only)

	Total Number	Doct.	Mast.	Bacc.	Assoc.	Cert or Dipl.	No Deg.	1-4 yrs.	5-9 yrs.	10+ yrs.	LOWEST Individual Salary	HIGHEST Individual Salary	TOTAL Salary Expenditure	Number with Tenure
Full Professors	5	4	1	0	0	0	0	0	2	3	69176	92718	375957	5
Associate Professors	3	3	0	0	0	0	0	0	0	0	56396	58344	172921	5
Assistant Professors	3	3	0	0	0	0	0	2	1	0	48960	65149	165109	0
Instructors	0	0	0	0	0	0	0	0	0	0	0	0	0	0
Lecturers	0	0	0	0	0	0	0	0	0	0	0	0	0	0
Unranked	0	0	0	0	0	0	0	0	0	0	0	0	0	0
Visiting	0	0	0	0	0	0	0	0	0	0	0	0	0	0
#Conjoint, Total#	11	10	1	0	0	0	0	2	3	3	17453 2	21621 1	713987	10

## Q5. 5. Female (2022-2023 Data Only)

	Total Number	Doct.	Mast.	Bacc.	Assoc	Cert or Dipl.	No Deg.	1-4 yrs.	5-9 yrs.	10+ yrs.	LOWEST Individual Salary	HIGHEST Individual Salary	TOTAL Salary Expenditure	Number with Tenure
Full Professors	0	0	0	0	0	0	0	0	0	0	0	0	0	0
Associate Professors	2	1	1	0	0	0	0	0	0	2	58344	58344	116688	2
Assistant Professors	2	2	0	0	0	0	0	2	0	0	48000	48000	96000	0
Instructors	0	0	0	0	0	0	0	0	0	0	0	0	0	0
Lecturers	0	0	0	0	0	0	0	0	0	0	0	0	0	0
Unranked	0	0	0	0	0	0	0	0	0	0	0	0	0	0
Visiting	0	0	0	0	0	0	0	0	0	0	0	0	0	0
#Conjoint, Total#	4	3	1	0	0	0	0	2	0	2	10634	10634 4	212688	2

# *Q6.* 6. Ethnic Breakdown of Music Faculty Teaching a Full-Time Load (If faculty cannot be reported by gender, please record ethnicities under the "Male" column.)

	Black/African American Male	Black/African American Female	American Indian/Alaska Native Male	American Indian/Alaska Native Female	Asian Male	Asian Female	or Latino (of any race)	Hispanic or Latino (of any race) Female	Native Hawaiian/Pacific Islander	Native C Hawaiian/Pacific Islander Female	White Male	White Female	Unknown	Other/Ethnicity Unknown Female	Two or More Races Male	Two or More Races Female
Full Professors	0	0	0	0	0	0	0	0	0	0	5	0	0	0	0	0
Associate Professors	0	0	0	0	0	0	0	0	0	0	3	2	0	0	0	0
Assistant Professors	1	0	0	0	0	0	0	0	0	0	2	2	0	0	0	0
Instructors	0	0	0	0	0	0	0	0	0	0	0	0	0	0	0	0
Lecturers	0	0	0	0	0	0	0	0	0	0	0	0	0	0	0	0
Unranked	0	0	0	0	0	0	0	0	0	0	0	0	0	0	0	0
Visiting	0	0	0	0	0	0	0	0	0	0	0	0	0	0	0	0
#Conjoint, Total#	1	0	0	0	0	0	0	0	0	0	10	4	0	0	0	0

Q18. Should you wish to receive via email a copy of this completed Section, please enter your email address at this time. **PLEASE NOTE**: You will also have an opportunity to download/print your responses to this Section once the Section has submitted.

jbright6@atu.edu
------------------

Q1.

Thank you for your entries. You have reached the end of this Section.

#### IMPORTANT! At this time, you have two options. Please read each fully before taking action.

Option #1: Leave this Section now to begin work on other Sections. If leaving, data entered will be saved but not submitted. You may return to this Section at any time to amend your answers and/or complete this Section. Until you submit your answers via Option #2, this Section will remain open, unlocked, and accessible. PLEASE NOTE: Your answers to the Section will not be submitted until you follow the steps under Option #2. Following Option #2 will close, lock, and make this Section inaccessible.

_ocation	Data
_UCaliUII	Dala



Q1. Section IV: MUSIC FACULTY AND INSTRUCTIONAL STAFF
B. MUSIC FACULTY/INSTRUCTORS TEACHING LESS THAN A FULL-TIME LOAD For more information about completing this section, please click <a href="here">here</a> .
Q10. HEADS Response PDF: Section IV: MUSIC FACULTY AND INSTRUCTIONAL STAFF - B. MUSIC FACULTY/INSTRUCTORS TEACHING LESS THAN A FULL-TIME LOAD
This question was not displayed to the respondent.
Q9. Section IV: MUSIC FACULTY AND INSTRUCTIONAL STAFF B. MUSIC FACULTY/INSTRUCTORS TEACHING LESS THAN A FULL TIME LOAD
This question was not displayed to the respondent.
Q7. <b>Please Note:</b> If the box labeled, "We are unable to provide faculty data by gender and are providing combined faculty data.", several subsequent subsections will be disengaged and therefore, the numbering of items in this section will not be sequential.
Q2. 1. Check here if appropriate:
☐ We are unable to provide faculty data by gender and are providing combined faculty data. This is recorded in the "Total Faculty" chart only.
Q3. 2. Total Faculty (2022-2023 Data Only)
This question was not displayed to the respondent.

### Q5. 3. Male (2022-2023 Data Only)

	(a) Actual Number of Individuals	(b) Full-Time Faculty Equivalence	(c) Total Salaries \$(US)
I. With Faculty Status	0	0	0
II. Adjunct Faculty and Teaching Associates	5	3.6	38750
III. Graduate Teaching Assistants/Associates	0	0	0

### Q4. 4. Female (2022-2023 Data Only)

	(a) Actual Number of Individuals	(b) Full-Time Faculty Equivalence	(c) Total Salaries \$(US)
I. With Faculty Status	0	0	0
II. Adjunct Faculty and Teaching Associates	5	2.4	28231
III. Graduate Teaching Assistants/Associates	0	0	0

Q6.

Q11. Should you wish to receive via email a copy of this completed Section, please enter your email address at this time. **PLEASE NOTE**: You will also have an opportunity to download/print your responses to this Section once the Section has submitted.

jbright6@atu.edu	

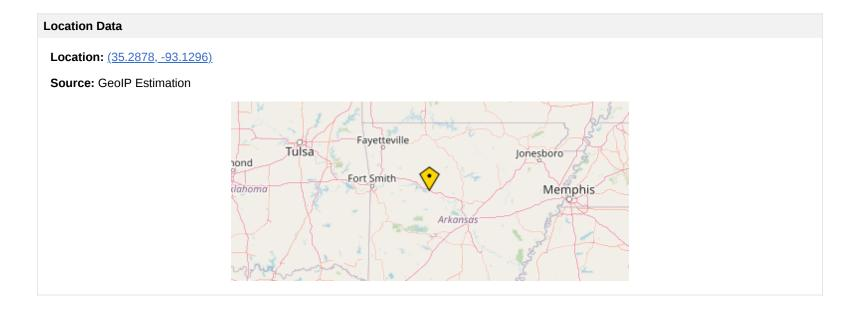
Q1.

Thank you for your entries. You have reached the end of this Section.

IMPORTANT! At this time, you have two options. Please read each fully before taking action.

**Option #1:** Leave this Section now to begin work on other Sections. If leaving, data entered will be saved but not submitted. You may return to this Section at any time to amend your answers and/or complete this Section. Until you submit your answers via Option #2, this Section will remain open, unlocked, and accessible. **PLEASE NOTE: Your answers to the Section will not be submitted until you follow the steps** 

under Option #2. Following Option #2 will close, lock, and make this Section inaccessible.



Q1.

## Section IV: MUSIC FACULTY AND INSTRUCTIONAL STAFF

#### C. MUSIC PERFORMANCE FACULTY/INSTRUCTORS TEACHING LESS THAN A FULL-TIME LOAD

For more information about completing this section, please click <u>here</u>.

Q9. HEADS Response PDF: Section IV: MUSIC FACULTY AND INSTRUCTIONAL STAFF C. MUSIC PERFORMANCE FACULTY/INSTRUCTORS TEACHING LESS THAN A FULL-TIME LOAD

This question was not displayed to the respondent.

# Q8. Section IV: MUSIC FACULTY AND INSTRUCTIONAL STAFF C. MUSIC PERFORMANCE FACULTY/INSTRUCTORS TEACHING LESS THAN A FULL-TIME LOAD

This question was not displayed to the respondent.

Q2. Section IV.C. seeks additional, more specific information pertaining to music performance faculty/instructors teaching less than a full-time load. Please note that Section IV.C. is an extension of Section IV.B. and, therefore, may necessarily duplicate information reported in that section.

**Please Note**: For the purpose of this Survey, "hourly" refers to clock hours. Please report music performance faculty/instructors' wages per clock hour. Though the majority of institutions use a semester/quarter hour basis for the purpose of calculating part-time music performance faculty/instructor compensation, each institution uses a slightly different formula. By reporting hourly wages using clock hours, data may be compared on a consistent basis among institutions.

## Q3. 1. Highest Degree Earned

	Total
Doctoral	4

Master's	5
Baccalaureate	1
Associate	0
Certificate/Diploma	0
No Degree	0
#Conjoint, Total#	10

## *Q5.* 2. Length of Service at Institution

	Total
1-4 years	7
5-9 years	3
10+ years	0
#Conjoint, Total#	10

## Q6. 3. Hourly Wage \$(US)

	Total
Lowest Individual Wage	\$(US) 0
Highest Individual Wage	\$(US) 0
Average Individual Wage	\$(US) 0

Q4.

Q10. Should you wish to receive via email a copy of this completed Section, please enter your email address at this time. **PLEASE NOTE**: You will also have an opportunity to download/print your responses to this Section once the Section has submitted.


jbright6@atu.edu

Q1.

Thank you for your entries. You have reached the end of this Section.

#### IMPORTANT! At this time, you have two options. Please read each fully before taking action.

**Option #1:** Leave this Section now to begin work on other Sections. If leaving, data entered will be saved but not submitted. You may return to this Section at any time to amend your answers and/or complete this Section. Until you submit your answers via Option #2, this Section will remain open, unlocked, and accessible. **PLEASE NOTE: Your answers to the Section will not be submitted until you follow the steps under Option #2. Following Option #2 will close, lock, and make this Section inaccessible.** 



Q1.			
Section V: MUSIC ADMINIST  A. MUSIC EXECUTIVES	RATIVE PERSONNEL A	AND PROCEDURES	<u>5</u>
For more information about complete	ng this section, please click <u>h</u>	<u>iere</u> .	
Q16. HEADS Response PDF: Sect	ion V: MUSIC ADMINISTRA	TIVE PERSONNEL AN	D PROCEDURES - A. MUSIC EXECUTIVES
This question was not displayed to the respond	dent.		
Q15. Section V: MUSIC ADMINIST	RATIVE PERSONNEL AND	PROCEDURES - A. MU	JSIC EXECUTIVES
This question was not displayed to the respond	dent.		
Q13. Information provided in Section	v.A. must not be duplicated	in Section IV.A.1. or IV.	A.2. of "Music Faculty and Instructional Staff."
Please Note: If more than one Music subsequent sections only if titles are		e (a) through (f) fields off	fered below. (b) through (f) will be offered in
Q7. 1. What is the executive's music	title?		
(a)	Department Head		
(b)			
(c)			
(d)			
(e)			

72	2	Is the	music e	xecutive a	annointed	hy the	administ	ration/Bo	hard of <sup>:</sup>	Trustees?

	Yes	No
(a)		$\circ$
(b)	$\bigcirc$	$\circ$
(c)	$\bigcirc$	$\circ$
(d)	$\circ$	$\circ$
(e)	$\circ$	$\circ$
(f)	$\circ$	$\circ$

## Q3. 3. Is the music executive elected by faculty?

	Yes	No
(a)	0	
(b)	$\circ$	$\circ$
(c)	$\circ$	$\circ$
(d)	$\circ$	$\circ$
(e)	$\circ$	$\circ$
(f)	0	$\circ$

## Q4. 4. Is the music executive subject to formal review by faculty?

	Yes	No
(a)		0
(b)	$\circ$	$\circ$
(c)	$\circ$	$\circ$
(d)	$\circ$	$\circ$
(e)	$\circ$	$\circ$

(a) Every years	1
(b) Every years	
(c) Every years	
(d) Every years	
(e) Every years	
(f) Every years	

Q6. 6. What percentage (estimate) of the music executive's time is assigned to the following duties? (Percentages must total 100%. The figure is not assigned F.T.E., but actual time spent.)

	(a)	(b)	(c)	(d)	(e)	(f)
a. Teaching	40 %	<u>%</u>	%	<u></u> %	%	%
b. Research/Creative Activities	10 %	9%	%	%	%	%
c. Administrative Matters	40 %	9%	%	<u></u> %	9%	%
d. Service (to professional organizations and community)	10 %	<u></u> %	<u></u> %	<u></u> %	<u></u> %	<u></u> %
e. Fundraising	0 %	<u></u> %	<u></u> %	<u></u> %	<u></u> %	<u></u> %
#Conjoint, Total#	100 %	0 %	0 %	0 %	0 %	0 %

Q8. 7. What is the music executive's salary for 2022-2023? (exclusive of benefits)

(a) \$(US)

92718

(b) \$(US)			
(c) \$(US)			
(d) \$(US)			
(e) \$(US)			
(f) \$(US)			
Q9. 8. Upon how many months is th	e music executive's salary based?		
	9 or 10	11 or 12	
a)	0	•	_
o)			
s)			
	0		
d)	0		
	0	0	
)	0	$\circ$	
Q10. 9. What is the gender of the m	usic executive?		
3			
	Male	Female	
a)	•	0	
o)	$\circ$	$\circ$	
<b>:</b> )	$\circ$	$\circ$	
i)		$\circ$	

 $\it Q11.$  10. Please enter the music executive's teaching load in full-time equivalence:

(a) F.T.E.	0.5		
(b) F.T.E.			
(c) F.T.E.			
(d) F.T.E.			
(e) F.T.E.			
(f) F.T.E.			
		mpleted Section, please enter your email address ses to this Section once the Section has submitted	
1.			

Q1.

Thank you for your entries. You have reached the end of this Section.

IMPORTANT! At this time, you have two options. Please read each fully before taking action.

**Option #1:** Leave this Section now to begin work on other Sections. If leaving, data entered will be saved but not submitted. You may return to this Section at any time to amend your answers and/or complete this Section. Until you submit your answers via Option #2, this Section will remain open, unlocked, and accessible. **PLEASE NOTE: Your answers to the Section will not be submitted until you follow the steps under Option #2. Following Option #2 will close, lock, and make this Section inaccessible.** 

**Option #2:** Submit your answers now, which will close, lock, and make this Section inaccessible. To do so 1) please review all your data thoroughly first, and 2) click "Continue" below – a pop-up window will appear, asking if you are sure you wish to submit your answers and close, lock, and make this Section inaccessible.

Location Data

Location: (35.2878, -93.1296)

Source: GeoIP Estimation



## Q1. SECTION V: MUSIC ADMINISTRATIVE PERSONNEL AND PROCEDURES

#### B. ASSISTANT OR ASSOCIATE MUSIC EXECUTIVES

For more information about completing this section, please click <u>here</u>.

# Q16. HEADS Response PDF: SECTION V: MUSIC ADMINISTRATIVE PERSONNEL AND PROCEDURES - B. ASSISTANT OR ASSOCIATE MUSIC EXECUTIVES

This question was not displayed to the respondent.

#### Q15. SECTION V: MUSIC ADMINISTRATIVE PERSONNEL AND PROCEDURES - B. ASSISTANT OR ASSOCIATE MUSIC EXECUTIVES

This question was not displayed to the respondent.

Q11. Information provided in Section V.B. must not be duplicated in Section IV.A.1. or IV.A.2. of "Music Faculty and Instructional Staff." Please ensure that all individuals are counted only once.

Q2. 1. Does your institution have an assistant or associate music executive?

O Yes

No

Q12. Please Note: If more than one assistant or associate Music Executive, please utilize the (a) through (f) fields offered below. (b) through (f) will be offered in subsequent sections only if titles are entered here.

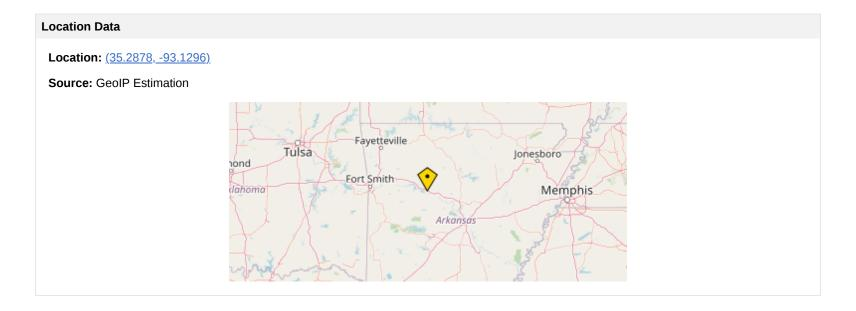
Q3. 2. What is the title of the assistant or associate music executive?
This question was not displayed to the respondent.
Q4. 3. What percentage (estimate) of the assistant or associate music executive's time is assigned to the following duties? (Percentages must total 100%. The figure is not assigned F.T.E., but actual time spent.)
This question was not displayed to the respondent.
Q5. 4. What is the assistant or associate music executive's salary for 2022-2023 (exclusive of benefits)?
This question was not displayed to the respondent.
Q6. 5. Upon how many months is the assistant or associate executive's salary based?
This question was not displayed to the respondent.
Q7. 6. What is the gender of the assistant or associate music executive?
This question was not displayed to the respondent.
Q8. 7. Please enter the assistant or associate music executive's teaching load in full-time equivalence:
This question was not displayed to the respondent.
Q14. Should you wish to receive via email a copy of this completed Section, please enter your email address at this time. <b>PLEASE NOTE</b> : You will also have an opportunity to download/print your responses to this Section once the Section has submitted.
This question was not displayed to the respondent.
Q10. You have indicated no assistant or associate music executive. Submit this page to verify or use the back arrow to review your answer.

Q1.

Thank you for your entries. You have reached the end of this Section.

#### IMPORTANT! At this time, you have two options. Please read each fully before taking action.

**Option #1:** Leave this Section now to begin work on other Sections. If leaving, data entered will be saved but not submitted. You may return to this Section at any time to amend your answers and/or complete this Section. Until you submit your answers via Option #2, this Section will remain open, unlocked, and accessible. **PLEASE NOTE: Your answers to the Section will not be submitted until you follow the steps under Option #2. Following Option #2 will close, lock, and make this Section inaccessible.** 



## Q1. SECTION V: MUSIC ADMINISTRATIVE PERSONNEL AND PROCEDURES

For more information about completing this section, please click <u>here</u>.

Q16. HEADS Response PDF: SECTION V: MUSIC ADMINISTRATIVE PERSONNEL AND PROCEDURES - C. OTHER PERSONNEL ASSIGNMENTS (including student help)
This question was not displayed to the respondent.
Q15. SECTION V: MUSIC ADMINISTRATIVE PERSONNEL AND PROCEDURES C. OTHER PERSONNEL ASSIGNMENTS (including

This question was not displayed to the respondent.

## Q2. 1. Secretarial and Clerical Assistance

Q3. a. How much staff time	e (F.T.E.) in the music	unit is allotted for se	cretarial and clerical as	ssistance? Please input zer	o (0) if applicable.

2

Q4. b. What are the total salary expenditures (exclusive of benefits) for secretarial and clerical assistance? \$(US)

48716

Branch Music Library	0
Main Library	1
Other Library	0
	ditures (evelveive of homefite) for reveil library staff() (t/LC)
Q7. b. what are the total Salary expe	ditures (exclusive of benefits) for music library staff? \$(US)
56293	
Q8. <b>3. Technical and Production S</b> ociety of the Q9. a. How much staff time (F.T.E) in	aff the music unit is allotted for technical and production staff? Please input zero (0) if applicable.
0.2	
Q10. b. What are the total salary exp	enditures (exclusive of benefits) for technical and production staff? \$(US)
4200	
Q11. <b>4. Professional and Miscella</b> n	ous Staff

Q12. a. How much staff time (F.T.E.) in the music unit is allotted for professional and miscellaneous staff? This section should include admissions staff, and all other staff not accounted for. Please input zero (0) if applicable.

Q6. a. How much staff time (F.T.E.) is allotted for library personnel dealing with music holdings, regardless of budget source? Please input zero

(0) if applicable.

0
Q13. b. What are the total salary expenditures (exclusive of benefits) for professional and miscellaneous staff? \$(US)
This question was not displayed to the respondent.
Q17. Should you wish to receive via email a copy of this completed Section, please enter your email address at this time. <b>PLEASE NOTE</b> : You will also have an opportunity to download/print your responses to this Section once the Section has submitted.
jbright6@atu.edu
Q1.  Thank you for your entries. You have reached the end of this Section.  IMPORTANT! At this time, you have two options. Please read each fully before taking action.
Option #1: Leave this Section now to begin work on other Sections. If leaving, data entered will be saved but not submitted. You may return to this Section at any time to amend your answers and/or complete this Section. Until you submit your answers via Option #2, this Section will remain open, unlocked, and accessible. PLEASE NOTE: Your answers to the Section will not be submitted until you follow the steps under Option #2. Following Option #2 will close, lock, and make this Section inaccessible.
<b>Option #2:</b> Submit your answers now, which will close, lock, and make this Section inaccessible. To do so 1) please review all your data thoroughly first, and 2) click "Continue" below – a pop-up window will appear, asking if you are sure you wish to submit your answers and close, lock, and make this Section inaccessible.
Location Data

Location: (35.2878, -93.1296)

Source: GeoIP Estimation



Q1.
Section VI.A: SPECIFIC INSTRUCTIONAL, OPERATIONAL AND PERFORMANCE BUDGET FOR 2022-2023
For more information about completing this section, please click <u>here</u> .

Q7. HEADS Response PDF: Section VI.A: SPECIFIC INSTRUCTIONAL, OPERATIONAL AND PERFORMANCE BUDGET FOR 2022-2023

This question was not displayed to the respondent.

Q6. Section VI.A: SPECIFIC INSTRUCTIONAL, OPERATIONAL AND PERFORMANCE BUDGET FOR 2022-2023

This question was not displayed to the respondent.

Q4. Instructional, Operational, and Performance Budget Figures Administered by the Music Unit (for the entire fiscal year related to the 2022-2023 academic year).

Please enter the full budget amount for the current academic year. All fields must contain an entry. Please input zero (0) where applicable.

Q2.

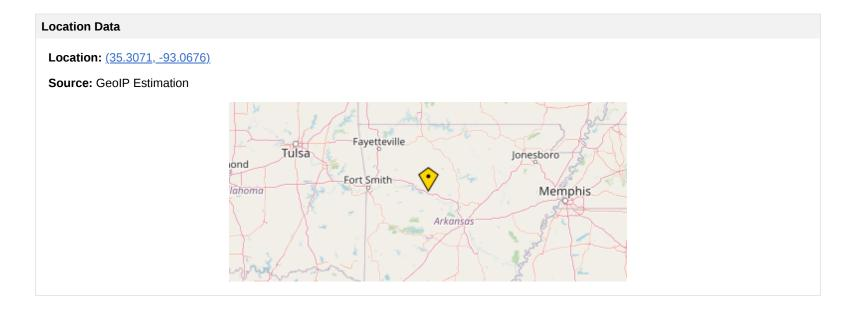
	Budget 2022-2023	N/I
	\$(US)	Check Below
a. Faculty and Professional Travel (to meetings, etc.)	12650	
b. Graduate Scholarships (administered by music unit) including fellowships/assistantships/tuition remission/discounts not already reported in a previous section	0	
c. Guest Artists	1000	
d. Instructional Supplies	0	
e. Library (collection development other than performance materials)	0	<b>✓</b>

f. Library (performance scores and parts only)	8000	
g. Office Supplies	3500	
h. Operating Services	0	
i. Postage	1000	
j. Printing/Duplication	2000	
k. Public Relations and Fundraising	1500	
I. Short-Term Visiting Artists/Lecturers, etc. (less than one semester)	0	
m. Student Recruitment	2943	
n. Student Travel (i.e., ensemble tours includes funds raised and administered by the music unit.)	5000	
o. Student Wages	8600	
p. Technical Services (instrument maintenance, office equipment, repair, piano tuning, etc.)	14083	
q. Technology Services (electronic media, software, fees, etc.)	2000	
r. Telephone/Fax/Electronic Communications	4320	
s. Undergraduate Scholarships (administered by music unit) including tuition remission/discounts	566500	
t. All Other Expenses	20500	
Q3. TOTAL SPECIFIC INSTRUCTIONAL, OPERATIONAL AND PERFORMANCE BUDGET FOR 2022-2023 \$(1653596)  Q8. Should you wish to receive via email a copy of this completed Section, please enter your email address at the will also have an opportunity to download/print your responses to this Section once the Section has submitted.  [jbright6@atu.edu]		<b>)TE</b> : You

Thank you for your entries. You have reached the end of this Section.

#### IMPORTANT! At this time, you have two options. Please read each fully before taking action.

**Option #1:** Leave this Section now to begin work on other Sections. If leaving, data entered will be saved but not submitted. You may return to this Section at any time to amend your answers and/or complete this Section. Until you submit your answers via Option #2, this Section will remain open, unlocked, and accessible. **PLEASE NOTE: Your answers to the Section will not be submitted until you follow the steps under Option #2. Following Option #2 will close, lock, and make this Section inaccessible.** 




Q1. Section VI.B: BENEFITS				
For more information about completing	this section, please click <u>he</u>	<u>re</u> .		
Q6. HEADS PDF Response: Section	VI.B: BENEFITS			
This question was not displayed to the respondent				
Q5. Section VI.B: BENEFITS				
This question was not displayed to the respondent				
Q2. Please provide a total figure of ben regardless of budget source. (If you do include, but are not limited to, FICA, He	not know this figure, please	estimate based on the l	benefits package at yo	our institution.) Benefits
\$(US)	306318			
Q7. Should you wish to receive via emawill also have an opportunity to downloo				is time. <b>PLEASE NOTE</b> : Yo

Thank you for your entries. You have reached the end of this Section.

#### IMPORTANT! At this time, you have two options. Please read each fully before taking action.

**Option #1:** Leave this Section now to begin work on other Sections. If leaving, data entered will be saved but not submitted. You may return to this Section at any time to amend your answers and/or complete this Section. Until you submit your answers via Option #2, this Section will remain open, unlocked, and accessible. **PLEASE NOTE: Your answers to the Section will not be submitted until you follow the steps under Option #2. Following Option #2 will close, lock, and make this Section inaccessible.** 



## Q1.

## Section VI.C: EQUIPMENT AND BUILDING BUDGET

For more information about completing this section, please click <u>here</u>.

## Q11. HEADS PDF Response: Section VI.C: EQUIPMENT AND BUILDING BUDGET

This question was not displayed to the respondent.

## Q10. Section VI.C: EQUIPMENT AND BUILDING BUDGET

This question was not displayed to the respondent.

Q8. Please enter the full budget amount for the current academic year. All fields must contain an entry. Please input zero (0) where applicable.

## Q2. 1. Equipment

	Budget 2022-2023	N/I
	\$(US)	Check Below
a. Purchases	69500	
b. Leases and Rentals	0	
c. Repairs	0	

## Q7. 2. Building

Budget 2022-2023	N/I	
\$(US)	Check Below	

a. Renovation and Repair	0	
b. Leases and Rentals	0	
c. New Construction (Please describe)	0	
Q6. TOTAL EQUIPMENT AND BUILDING BUDGET \$	S(US)	
69500		
Q12. Should you wish to receive via email a copy of the will also have an opportunity to download/print your re		
jbright6@atu.edu		
Q1. Thank you for yo	our entries. You have reached the end	d of this Section.
IMPORTANT! At this time, you	u have two options. Please read ea	ach fully before taking action.

**Option #1:** Leave this Section now to begin work on other Sections. If leaving, data entered will be saved but not submitted. You may return to this Section at any time to amend your answers and/or complete this Section. Until you submit your answers via Option #2, this Section will remain open, unlocked, and accessible. **PLEASE NOTE: Your answers to the Section will not be submitted until you follow the steps under Option #2. Following Option #2 will close, lock, and make this Section inaccessible.** 

**Option #2:** Submit your answers now, which will close, lock, and make this Section inaccessible. To do so 1) please review all your data thoroughly first, and 2) click "Continue" below – a pop-up window will appear, asking if you are sure you wish to submit your answers and close, lock, and make this Section inaccessible.

**Location Data** 

Location: (35.2878, -93.1296)

Source: GeoIP Estimation



## Q1. Section VI.D: SPECIFIC SOURCES OF INCOME/ENDOWMENT FOR THE MUSIC UNIT IN 2021-2022

For more information about completing this section, please click <u>here</u>.

Q14. HEADS Response PDF: Section VI.D: SPECIFIC SOURCES OF INCOME/ENDOWMENT FOR THE MUSIC UNIT IN 2021-2022

This question was not displayed to the respondent.

## Q13. Section VI.D: SPECIFIC SOURCES OF INCOME/ENDOWMENT FOR THE MUSIC UNIT IN 2021-2022

This question was not displayed to the respondent.

Q11. Please enter actual Income/Endowment amounts for the 2021-2022 academic year. All fields must contain an entry. Please input zero (0) where applicable.

Q2.

	2021-2022 Income or Endowment?		
	\$(US)	Income	Endowment
1. Public Grants (special grants to the music unit from national, state, or local governmental arts funding sources)	0	0	$\circ$
2. Foundation/Corporation Support (special grants to the music unit from private foundations or corporations)	10000	<b>O</b>	$\circ$
3. Private Gifts (gifts from individuals given directly to the music unit)	16224	•	$\circ$
4. Ticket Sales, Commissions, Rentals, Etc. (income earned by the music unit related to performance)	0	•	$\circ$
5. Fund Raising (monies allocated to and controlled by the music unit)	76291	<b>O</b>	$\circ$
6. Tuition (monies allocated to and controlled by the music unit)	0	•	$\circ$
7. Student Fees (monies allocated to and controlled by the music unit)	23500	•	$\circ$

. TOTAL SPECIFIC SOURCES OF INCOME/ENDOWMENT FOR THE MUSIC UNIT IN 2021-2022 \$(US)
165615
5. Should you wish to receive via email a copy of this completed Section, please enter your email address at this time. <b>PLEASE NOTE</b> : You also have an opportunity to download/print your responses to this Section once the Section has submitted.
bright6@atu.edu
.  Thank you for your entries. You have reached the end of this Section.
IMPORTANT! At this time, you have two options. Please read each fully before taking action.
tion #1: Leave this Section now to begin work on other Sections. If leaving, data entered will be saved but not submitted. You may return to section at any time to amend your answers and/or complete this Section. Until you submit your answers via Option #2, this Section will nain open, unlocked, and accessible. PLEASE NOTE: Your answers to the Section will not be submitted until you follow the steps der Option #2. Following Option #2 will close, lock, and make this Section inaccessible.
tion #2: Submit your answers now, which will close, lock, and make this Section inaccessible. To do so 1) please review all your data roughly first, and 2) click "Continue" below – a pop-up window will appear, asking if you are sure you wish to submit your answers and close, k, and make this Section inaccessible.
Location Data

8. Income from Endowment (monies allocated to and controlled by the music unit)

39600

Location: (35.3071, -93.0676)

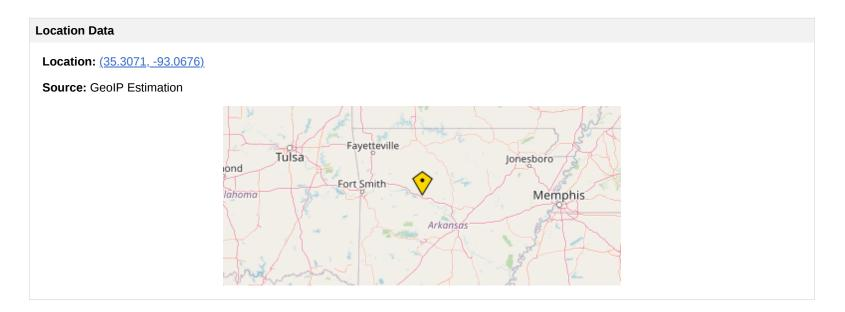
Source: GeoIP Estimation



Q1.		
Section VI.E: TOTAL EN For more information about col	<b>DOWMENT</b> mpleting this section, please click <u>here</u> .	
Q6. <b>HEADS Response PDF:</b> \$	Section VI.E: TOTAL ENDOWMENT	
This question was not displayed to the	respondent.	
Q5. Section VI.E: TOTAL END	DOWMENT	
This question was not displayed to the	respondent.	
	ent of the music unit restricted for use by the ships, music library, music operating funds,	al for items such as music
TOTAL ENDOWMENT \$(US)		
\$(US)	877731	
	e via email a copy of this completed Sectio download/print your responses to this Se	time. <b>PLEASE NOTE</b> : You
jbright6@atu.edu		

# IMPORTANT! At this time, you have two options. Please read each fully before taking action.

**Option #1:** Leave this Section now to begin work on other Sections. If leaving, data entered will be saved but not submitted. You may return to this Section at any time to amend your answers and/or complete this Section. Until you submit your answers via Option #2, this Section will remain open, unlocked, and accessible. **PLEASE NOTE: Your answers to the Section will not be submitted until you follow the steps under Option #2. Following Option #2 will close, lock, and make this Section inaccessible.** 



Q1. Section VI.F: TUITION RE	MISSION FOR GRADUATE STUDENTS FOR 2022-2023
	pleting this section, please click <u>here</u> .
Q9. HEADS Response PDF: Se	ection VI.F: TUITION REMISSION FOR GRADUATE STUDENTS FOR 2022-2023
This question was not displayed to the re	spondent.
Q8. Section VI.F: TUITION REM	MISSION FOR GRADUATE STUDENTS FOR 2022-2023
This question was not displayed to the re	spondent.
<i>Q2.</i> 1. How many full-time gradu	ate students are receiving full tuition remission? Please input zero (0) where applicable.
Number of students	0
Q3. 2. What is the total dollar va	lue of all full-time graduate student tuition remissions? Please input zero (0) where applicable.
\$(US)	0
<i>Q4.</i> 3. How many part-time grad	uate students are receiving full tuition remission? Please input zero (0) where applicable.
Number of students	0

Q5. 4. What is	the total dollar value of all part-time graduate student tuition remissions? Please input zero (0) where applicable.
\$(US)	0
. ,	ou wish to receive via email a copy of this completed Section, please enter your email address at this time. <b>PLEASE NOTE</b> : You an opportunity to download/print your responses to this Section once the Section has submitted.
jbright6@atu.ed	łu
Q1.	Thank you for your entries. You have reached the end of this Section.
	IMPORTANT! At this time, you have two options. Please read each fully before taking action.
his Section at emain open, i	ave this Section now to begin work on other Sections. If leaving, data entered will be saved but not submitted. You may return to any time to amend your answers and/or complete this Section. Until you submit your answers via Option #2, this Section will unlocked, and accessible. PLEASE NOTE: Your answers to the Section will not be submitted until you follow the steps #2. Following Option #2 will close, lock, and make this Section inaccessible.
horoughly firs	Ibmit your answers now, which will close, lock, and make this Section inaccessible. To do so 1) please review all your data t, and 2) click "Continue" below – a pop-up window will appear, asking if you are sure you wish to submit your answers and close, e this Section inaccessible.
	Location Data

Location: (35.2878, -93.1296)

Source: GeoIP Estimation



# Q1.

# Section VII: DEMOGRAPHIC SURVEY OF DOCTORAL DEGREE STUDENTS

# A. DOCTORAL DEGREE STUDENTS WHO GRADUATED IN 2021-2022

For more information about completing this section, please click <u>here</u>.

Q25. HEADS PDF Response: Section VII: DEMOGRAPHIC SURVEY OF DOCTORAL DEGREE STUDENTS A. DOCTORAL DEGREE STUDENTS WHO GRADUATED IN 2021-2022

This question was not displayed to the respondent.

# Q24. Section VII: DEMOGRAPHIC SURVEY OF DOCTORAL DEGREE STUDENTS A. DOCTORAL DEGREE STUDENTS WHO GRADUATED IN 2021-2022

This question was not displayed to the respondent.

Harpsichord Performance

Q2.

<u>Doctoral Degree Students in Music: Graduated</u>

(Enter only number of major students who graduated from Music degree programs.)

	Black/African American Male	Black/African American Female	American Indian/Alaska Native Male	American Indian/Alaska Native Female	Asian Male	Asian Female		Hispanic or Latino (of any race) Female	Native Hawaiian/Pacific Islander Male	Native Hawaiian/Pacific Islander Female	White Male	White Female	Other/Ethnicity Unknown Male	Other/Ethnicity Unknown Female	Two or More Races Male	Two or More Races Female
Accompanying	0	0	0	0	0	0	0	0	0	0	0	0	0	0	0	0
Horn Performance	0	0	0	0	0	0	0	0	0	0	0	0	0	0	0	0
Trumpet Performance	0	0	0	0	0	0	0	0	0	0	0	0	0	0	0	0
Trombone Performance	0	0	0	0	0	0	0	0	0	0	0	0	0	0	0	0
Euphonium Performance	0	0	0	0	0	0	0	0	0	0	0	0	0	0	0	0
Tuba Performance	0	0	0	0	0	0	0	0	0	0	0	0	0	0	0	0
Composition	0	0	0	0	0	0	0	0	0	0	0	0	0	0	0	0
Conducting	0	0	0	0	0	0	0	0	0	0	0	0	0	0	0	0
Ethnomusicology	0	0	0	0	0	0	0	0	0	0	0	0	0	0	0	0
Guitar Performance	0	0	0	0	0	0	0	0	0	0	0	0	0	0	0	0
Harp Performance	0	0	0	0	0	0	0	0	0	0	0	0	0	0	0	0

Jazz Studies	0 0	0	0	0 0	0 0	0	0	0 0	0	0	0
Choral	0 0	0	0	0 0	0 0	0	0	0 0	0	0	0
Instrumental	0 0	0	0	0 0	0 0	0	0	0 0	0	0	0
General	0 0	0	0	0 0	0 0	0	0	0 0	0	0	0
Combined tracks	0 0	0	0	0 0	0 0	0	0	0 0	0	0	0
No tracks specified	0 0	0	0	0 0	0 0	0	0	0 0	0	0	0
Musicology	0 0	0	0	0 0	0 0	0	0	0 0	0	0	0
Opera	0 0	0	0	0 0	0 0	0	0	0 0	0	0	0
Organ Performance	0 0	0	0	0 0	0 0	0	0	0 0	0	0	0
Pedagogy	0 0	0	0	0 0	0 0	0	0	0 0	0	0	0
Percussion Performance	0 0	0	0	0 0	0 0	0	0	0 0	0	0	0
Piano Performance	0 0	0	0	0 0	0 0	0	0	0 0	0	0	0
Sacred Music/Worship Studies	0 0	0	0	0 0	0 0	0	0	0 0	0	0	0
Violin Performance	0 0	0	0	0 0	0 0	0	0	0 0	0	0	0
Viola Performance	0 0	0	0	0 0	0 0	0	0	0 0	0	0	0
Cello Performance	0 0	0	0	0 0	0 0	0	0	0 0	0	0	0
Double Bass Performance	0 0	0	0	0 0	0 0	0	0	0 0	0	0	0
Theory	0 0	0	0	0 0	0 0	0	0	0 0	0	0	0
Soprano	0 0	0	0	0 0	0 0	0	0	0 0	0	0	0
Alto	0 0	0	0	0 0	0 0	0	0	0 0	0	0	0
Tenor	0 0	0	0	0 0	0 0	0	0	0 0	0	0	0
Bass	0 0	0	0	0 0	0 0	0	0	0 0	0	0	0
Flute Performance	0 0	0	0	0 0	0 0	0	0	0 0	0	0	0
Oboe Performance	0 0	0	0	0 0	0 0	0	0	0 0	0	0	0
Clarinet Performance	0 0	0	0	0 0	0 0	0	0	0 0	0	0	0
Bassoon Performance	0 0	0	0	0 0	0 0	0	0	0 0	0	0	0
Saxophone Performance	0 0	0	0	0 0	0 0	0	0	0 0	0	0	0
Other (please specify):	0 0	0	0	0 0	0 0	0	0	0 0	0	0	0
Other (please specify):	0 0	0	0	0 0	0 0	0	0	0 0	0	0	0
#Conjoint, Total#	0 0	0	0	0 0	0 0	0	0	0 0	0	0	0

*Q26.* Should you wish to receive via email a copy of this completed Section, please enter your email address at this time. **PLEASE NOTE**: You will also have an opportunity to download/print your responses to this Section once the Section has submitted.

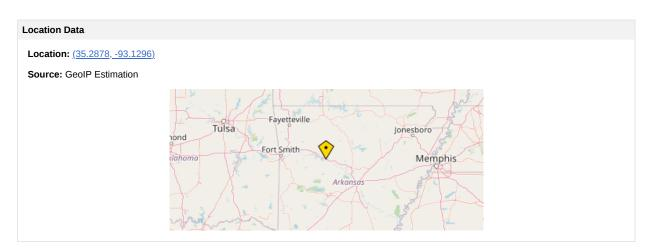
ibright6@atu.edu	
Jonghio & did.odd	

Q1.

Thank you for your entries. You have reached the end of this Section.

#### IMPORTANT! At this time, you have two options. Please read each fully before taking action.

Option #1: Leave this Section now to begin work on other Sections. If leaving, data entered will be saved but not submitted. You may return to this Section at any time to amend your answers and/or complete this Section. Until you submit your answers via Option #2, this Section will remain open, unlocked, and accessible. PLEASE NOTE: Your answers to the Section will not be submitted until you follow the steps under Option #2. Following Option #2 will close, lock, and make this Section inaccessible.



#### Q1.

Harp Performance

# Section VII: DEMOGRAPHIC SURVEY OF DOCTORAL DEGREE STUDENTS

# B. DOCTORAL DEGREE STUDENTS WHO DID NOT GRADUATE IN 2021-2022

For more information about completing this section, please click <u>here</u>.

Q25. HEADS PDF Response: Section VII: DEMOGRAPHIC SURVEY OF DOCTORAL DEGREE STUDENTS - B. DOCTORAL DEGREE STUDENTS WHO DID NOT GRADUATE IN 2021-2022

This question was not displayed to the respondent.

Q24. Section VII: DEMOGRAPHIC SURVEY OF DOCTORAL DEGREE STUDENTS - B. DOCTORAL DEGREE STUDENTS WHO DID NOT GRADUATE IN 2021-2022

This question was not displayed to the respondent.

Q2. Doctoral Degree Students in Music: Non-Graduating

(Enter only number of major students who did not graduate from Music degree programs.)

	Black/African American Male	Black/African American Female	American Indian/Alaska Native Male	American Indian/Alaska Native Female	Asian Male	Asian Female		Hispanic or Latino (of any race) Female	Native	Native Hawaiian/Pacific Islander Female	White Male	White Female	Other/Ethnicity Unknown Male	Other/Ethnicity Unknown Female	Two or More Races Male	Two or More Races Female
Accompanying	0	0	0	0	0	0	0	0	0	0	0	0	0	0	0	0
Horn Performance	0	0	0	0	0	0	0	0	0	0	0	0	0	0	0	0
Trumpet Performance	0	0	0	0	0	0	0	0	0	0	0	0	0	0	0	0
Trombone Performance	0	0	0	0	0	0	0	0	0	0	0	0	0	0	0	0
Euphonium Performance	0	0	0	0	0	0	0	0	0	0	0	0	0	0	0	0
Tuba Performance	0	0	0	0	0	0	0	0	0	0	0	0	0	0	0	0
Composition	0	0	0	0	0	0	0	0	0	0	0	0	0	0	0	0
Conducting	0	0	0	0	0	0	0	0	0	0	0	0	0	0	0	0
Ethnomusicology	0	0	0	0	0	0	0	0	0	0	0	0	0	0	0	0
Guitar Performance	0	0	0	0	0	0	0	0	0	0	0	0	0	0	0	0

Harpsichord Performance	0	0	0	0	0	0 0	0	0	0	0	0	0	0	0	0
Jazz Studies	0	0	0	0	0	0 0	0	0	0	0	0	0	0	0	0
Choral	0	0	0	0	0	0 0	0	0	0	0	0	0	0	0	0
Instrumental	0	0	0	0	0	0 0	0	0	0	0	0	0	0	0	0
General	0	0	0	0	0	0 0	0	0	0	0	0	0	0	0	0
Combined tracks	0	0	0	0	0	0 0	0	0	0	0	0	0	0	0	0
No tracks specified	0	0	0	0	0	0 0	0	0	0	0	0	0	0	0	0
Musicology	0	0	0	0	0	0 0	0	0	0	0	0	0	0	0	0
Opera	0	0	0	0	0	0 0	0	0	0	0	0	0	0	0	0
Organ Performance	0	0	0	0	0	0 0	0	0	0	0	0	0	0	0	0
Pedagogy	0	0	0	0	0	0 0	0	0	0	0	0	0	0	0	0
Percussion Performance	0	0	0	0	0	0 0	0	0	0	0	0	0	0	0	0
Piano Performance	0	0	0	0	0	0 0	0	0	0	0	0	0	0	0	0
Sacred Music/Worship Studies	0	0	0	0	0	0 0	0	0	0	0	0	0	0	0	0
Violin Performance	0	0	0	0	0	0 0	0	0	0	0	0	0	0	0	0
Viola Performance	0	0	0	0	0	0 0	0	0	0	0	0	0	0	0	0
Cello Performance	0	0	0	0	0	0 0	0	0	0	0	0	0	0	0	0
Double Bass Performance	0	0	0	0	0	0 0	0	0	0	0	0	0	0	0	0
Theory	0	0	0	0	0	0 0	0	0	0	0	0	0	0	0	0
Soprano	0	0	0	0	0	0 0	0	0	0	0	0	0	0	0	0
Alto	0	0	0	0	0	0 0	0	0	0	0	0	0	0	0	0
Tenor	0	0	0	0	0	0 0	0	0	0	0	0	0	0	0	0
Bass	0	0	0	0	0	0 0	0	0	0	0	0	0	0	0	0
Flute Performance	0	0	0	0	0	0 0	0	0	0	0	0	0	0	0	0
Oboe Performance	0	0	0	0	0	0 0	0	0	0	0	0	0	0	0	0
Clarinet Performance	0	0	0	0	0	0 0	0	0	0	0	0	0	0	0	0
Bassoon Performance	0	0	0	0	0	0 0	0	0	0	0	0	0	0	0	0
Saxophone Performance	0	0	0	0	0	0 0	0	0	0	0	0	0	0	0	0
Other (please specify):	0	0	0	0	0	0 0	0	0	0	0	0	0	0	0	0
Other (please specify):	0	0	0	0	0	0 0	0	0	0	0	0	0	0	0	0
#Conjoint, Total#	0	0	0	0	0	0 0	0	0	0	0	0	0	0	0	0
1															

*Q26.* Should you wish to receive via email a copy of this completed Section, please enter your email address at this time. **PLEASE NOTE**: You will also have an opportunity to download/print your responses to this Section once the Section has submitted.


ibright6@atu.edu	
Jonghio & did.odd	

Q1.

Thank you for your entries. You have reached the end of this Section.

#### IMPORTANT! At this time, you have two options. Please read each fully before taking action.

Option #1: Leave this Section now to begin work on other Sections. If leaving, data entered will be saved but not submitted. You may return to this Section at any time to amend your answers and/or complete this Section. Until you submit your answers via Option #2, this Section will remain open, unlocked, and accessible. PLEASE NOTE: Your answers to the Section will not be submitted until you follow the steps under Option #2. Following Option #2 will close, lock, and make this Section inaccessible.



Q1.

# Addendum: ACTUAL INSTRUCTIONAL, OPERATIONAL AND PERFORMANCE EXPENSES FOR 2021-2022

For more information about completing this section, please click <u>here</u>.

Q7. HEADS Response PDF: Addendum: ACTUAL INSTRUCTIONAL, OPERATIONAL AND PERFORMANCE EXPENSES FOR 2021-2022

This question was not displayed to the respondent.

Q6. Addendum: ACTUAL INSTRUCTIONAL, OPERATIONAL AND PERFORMANCE EXPENSES FOR 2021-2022

This question was not displayed to the respondent.

Q4. Please enter the actual expense amount for the 2021-2022 academic year above. All fields must contain an entry. Please input zero (0) where applicable.

Q2.

	Expenses 2021-2022	N/I
	\$(US)	Check Below
1. Faculty and Professional Travel (to meetings, etc.)	4489	
2. Graduate Scholarships (administered by music unit) including fellowships/assistantships/tuition remission/discounts not already reported in a previous section	0.00	
3. Guest Artists	3600	
4. Instructional Supplies	87218	
5. Library (collection development other than performance materials)	0	<b>✓</b>

6. Library (performance scores and parts only)	10378	
7. Office Supplies	12140	
8. Operating Services	4500	
9. Postage	866	
10. Printing/Duplication	78	
11. Public Relations and Fundraising	747	
12. Short-Term Visiting Artists/Lecturers, etc. (less than one semester)	5256	
13. Student Recruitment	757	
14. Student Travel (i.e., ensemble tours includes funds raised and administered by the music unit.)	45319	
15. Student Wages	8600.00	
16. Technical Services (instrument maintenance, office equipment, repair, piano tuning, etc.)	17657	
17. Technology Services (electronic media, software, fees, etc.)	2719	
18. Telephone/Fax/Electronic Communications	2538	
19. Undergraduate Scholarships (administered by music unit) including tuition remission/discounts	566500	
20. All Other Expenses	11390	
Q3. TOTAL INSTRUCTIONAL, OPERATIONAL AND PERFORMANCE EXPENSES FOR 2021-2022 \$(US)  784752		
Q8. Should you wish to receive via email a copy of this completed Section, please enter your email address at the will also have an opportunity to download/print your responses to this Section once the Section has submitted.	nis time. <b>PLEASE NO</b>	TE: You
jbright6@atu.edu		

Thank you for your entries. You have reached the end of this Section.

# IMPORTANT! At this time, you have two options. Please read each fully before taking action.

**Option #1:** Leave this Section now to begin work on other Sections. If leaving, data entered will be saved but not submitted. You may return to this Section at any time to amend your answers and/or complete this Section. Until you submit your answers via Option #2, this Section will remain open, unlocked, and accessible. **PLEASE NOTE: Your answers to the Section will not be submitted until you follow the steps under Option #2. Following Option #2 will close, lock, and make this Section inaccessible.** 

